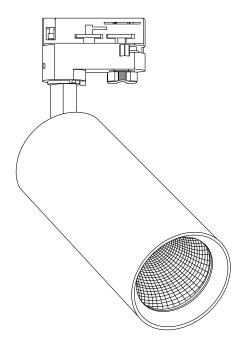


Auro TS1525 Switchable Wattage Tricolour LED Track Spot

Installation Guide







Scan to explore TS1525 online

For warranty information, please visit

trendlighting.com.au/warranty

Important Safety Information

Please read these installation instructions carefully before installing this luminaire.

- This product must be installed by a licensed electrician in accordance with AS/NZS 3000 and local regulations.
- Isolate the mains power supply prior to installation.
- Only adjust the Wattage and CCT switch when luminaire is powered off.
- Only reconnect mains power after installation is completed.
- No part of the luminaire should be altered or modified.
- This product is not user serviceable.

Installation Notes



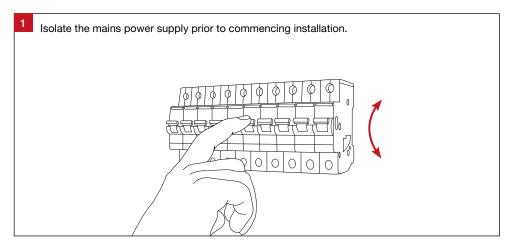


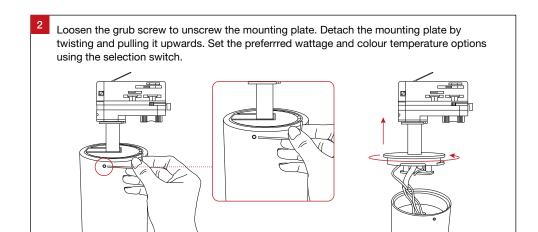


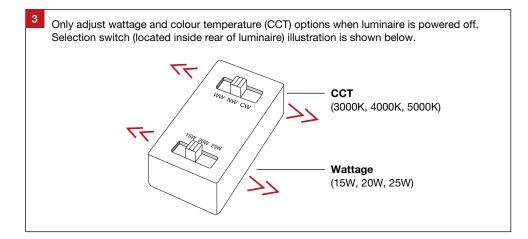


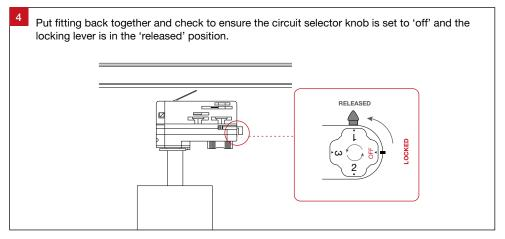


| Product Code | | Dimensions |
|-----------------|-----------------|-------------------|
| Black Trim | White Trim | |
| TS1525-TRI-B-ND | TS1525-TRI-W-ND | Ø 85 x 270 (H) mm |









Trend For Trade, Made For Trade,

trendlighting.com.au/series/trade