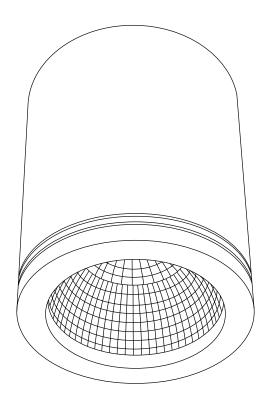


V1-18.03.2024 Product designs and technical data may be subject to change

Surface XSR10 LED Downlight Installation Guide







Surface XSR10

For warranty information, please visit

trendlighting.com.au/warranty

Important Safety Information

Please read these installation instructions carefully before installing this luminaire.

- This product must be installed by a licensed electrician in accordance with AS/NZS 3000 and local regulations.
- Isolate the mains power supply prior to installation.
- Only reconnect mains power after installation is completed.
- No part of the luminaire should be altered or modified.
- This product is not user serviceable.

General Information



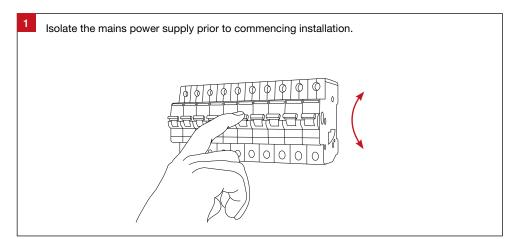


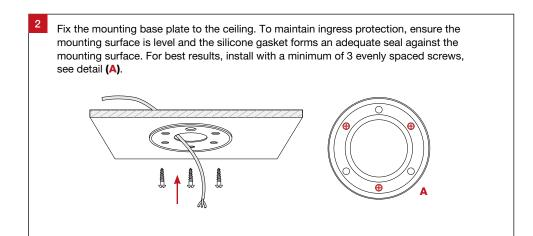


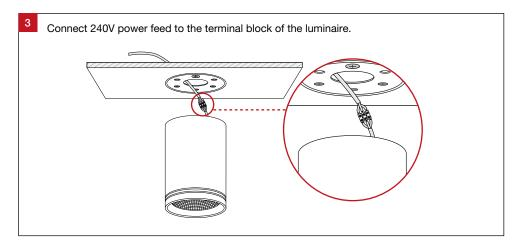


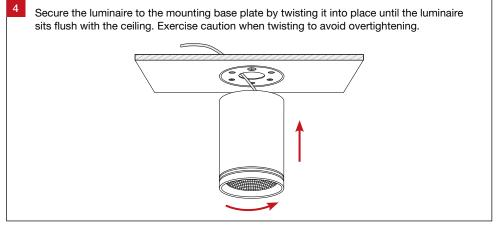


Product Code	Dimensions
XSR10	Ø95 mm x 165 (H) mm









Surface XSR10 Installation Guide Trend Lighting Co. Pty Ltd trendlighting.com.au