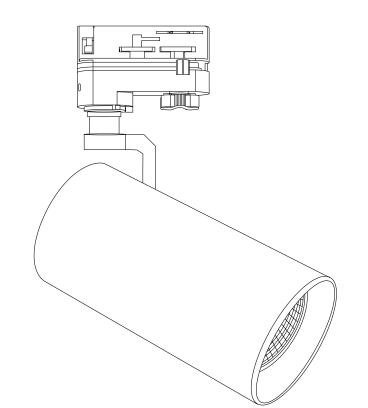


## **Track Spot XTB35 Architectural Premium Track Spot**

Installation Guide





LIGHT BY SOUD STATE

Track Spot XTB35

Track Systems

## For warranty information, please visit

trendlighting.com.au/warranty

## **Important Safety Information**

Please read these installation instructions carefully before installing this luminaire.

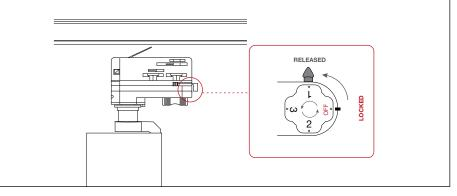
- This product must be installed by a licensed electrician in accordance with AS/NZS 3000 and local regulations.
- Isolate the mains power supply prior to installation.
- Only reconnect mains power after installation is completed.
- No part of the luminaire should be altered or modified.
- This product is not user serviceable.

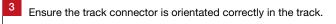
Installation Notes

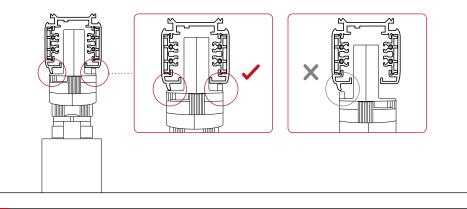
**Product Code** 

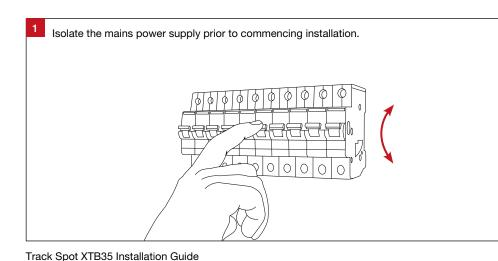
XTB35

<sup>2</sup> Check to ensure the circuit selector knob is set to 'off' and the locking lever is in the 'released' position.







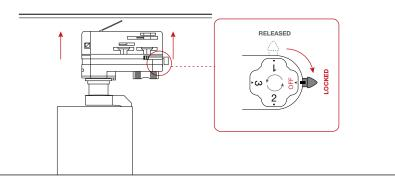


**P20** 

**Dimensions** 

Ø115 mm x 216 (H) mm

Insert luminaire into the track and move locking lever to the locked position.



Trend Lighting Co. Pty Ltd