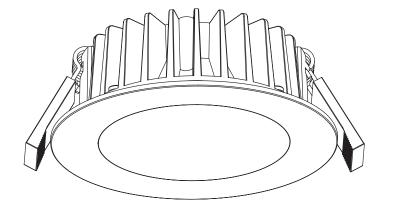


Unoled TL10 Recessed Compact Tricolour LED Downlight Installation Guide





Product designs and technical data may be subject to change

V2-20.07.2023



Scan to explore TL10 online Trend For Trade

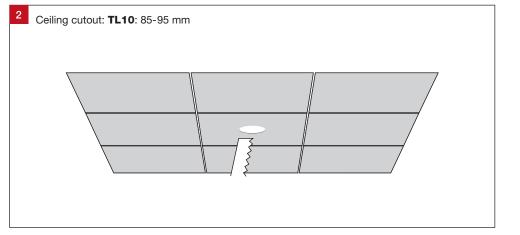
For warranty information, please visit

trendlighting.com.au/warranty

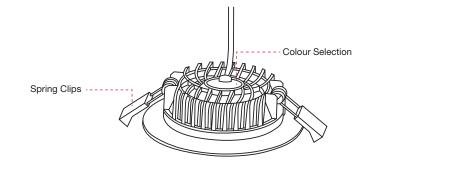
Important Safety Information

Please read these installation instructions carefully before installing this luminaire.

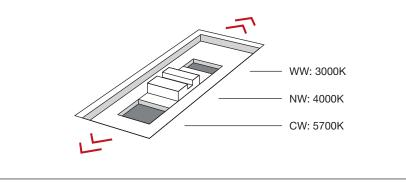
- This product must be installed by a licensed electrician in accordance with AS/NZS 3000 and local regulations.
- Isolate the mains power supply prior to installation.
- Only adjust the CCT switch when luminaire is powered off.
- Only reconnect mains power after installation is completed.
- No part of the luminaire should be altered or modified.
- This product is not user serviceable.



³ Connect the power to the fitting and select the desired colour temperature using the colour selection switch.



Only adjust CCT switch (located inside rear of luminaire) when luminaire is powered off. CCT switch illustration is shown below.



Installation Notes

The Unoled is IC-4 rated and can be installed in locations where it is covered or abutted with thermally insulating material in accordance with AS/NZS 60598.2.2:2016.

